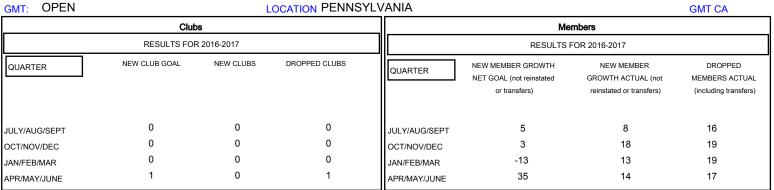


MONTHLY MEMBERSHIP PROGRESS REPORT

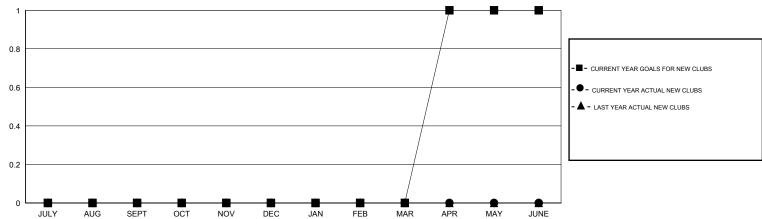
District 14 W

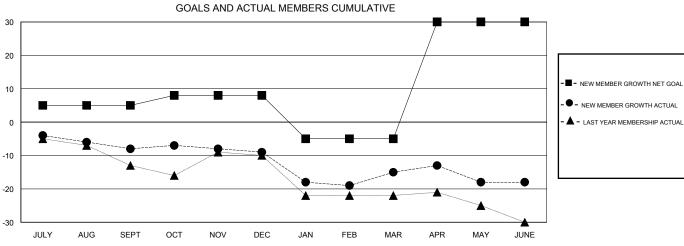
Results as of: 6/30/2017

LOCATION PENNSYLVANIA GMT CA









| -50 | JULY | AUG | SEPT | OCT | NOV | DEC | JAN | FEB | MAR | APR | MAY | JUNE | | | |
|------------------|---------------------------|------|------|-----|---|-----------------|-----|-----|-----|-------|---------------------------|---------------------------------|--------------|--------------|--|
| DROPPED CLUBS: 1 | | | | | 19 CLUBS OF 34 ADDED 1 OR MORE NEW MEMBERS | | | | | MA | NDER DI | STRIBU | 518 (72.96%) | | |
| DROPE | PED MEM | BERS | | | | | | | | | FE | MALE | | 192 (27.04%) | |
| DECEASED 12 | | | | | CLICK HERE FOR CUMULATIVE | | | | | TOTAL | TOTAL FAMILY UNIT MEMBERS | | | 79 | |
| | CLUB CANCELLED 0 OTHER 59 | | | | | MEMBERSHIP DATA | | | | | FAMIL' | FAMILY MEMBERS PAYING HALF DUES | | | |
| TOTAL 71 | | | | | | | | | | | | | | | |